WMF 2000 S



www.wmf-coffeemachines.com

WMF 2000 S - The flexible bean to cup machine!

A primary feature of the WMF 2000 S is its handling of milk – it satisfies even the highest demands when it comes to preparing



Expand your WMF 2000 S to an even more powerful coffee machine station with perfectly matched accessories. For example here with the narrow Cup&Cool, the WMF 2000 S with two grinders and a chocolate hopper as well as the cup rack.

VMF 2000 S technical data		
Recommended daily output / max. hourly output*	up to 200 cups	
Power supply	3 kW / 230 V; 5.5 kW / 400 V	
Total hot water output per hour	24 litres	
Energy loss per day in accordance with DIN 18873-2, Basic Milk / Active Milk	1.42 / 1.53 kWh	
1 or 2 coffee bean hoppers left and right	approx. 1000 g	
Central coffee bean hopper	approx. 550 g	
Chocolate hopper	approx. 1000 g	
Twin chocolate hoppers	2 x approx. 550 g	
Dimensions (width / height / depth)	326 mm / 680 mm / 556 mm	
Empty weight, depending on fittings	approx. 33 – 43 kg	
Continuous sound pressure level (LpA)**	< 70 dB (A)	

* Recommended daily output / max. hourly output. The hourly output depends on the cup size, quality settings, spout, features and power supply. The basis for the recommended maximum daily output is the respective stored service concept. Let our trained WMF staff assemble the coffee machine solution that meets your needs.

** The A-rated sound pressure level LpA (slow) and LpA (impulse) at the workplace of the staff

using the machine is less than 70 dB (A) in every mode. From 5° dKH (carbonate hardness), a WMF water filter is recommended.



MF

Our complete catalogue contains lots of additional information on the following topics • A performance overview showing all coffee machines · Made-in-Germany production

· Milk and Steam Systems (Basic Milk, Easy Milk, Active Milk, Basic Steam, Easy Steam and Auto Steam) Additional equipment (such as cup racks, coolers, Cup&Cool, vending devices, etc.)
Customer service (maintenance contracts, cleaning supplies, descaler, etc.) \cdot Speciality coffees (which specialities can be prepared with which coffee machines) You can request the complete catalogue from our customer service centre using the

WMF AG Coffee Machines International Eberhardstraße · D-73312 Geislingen/Steige, Germany Phone +49 7331-258 482 · Fax +49 7331-258 792 gastro-export@wmf.de · www.wmf-coffeemachines.com

3172 # 63 8009 0391 Printed in Germany 06.13 All technical changes, typographical mistakes and errors reserved for the entire contents.

order number 63.8042.0391.



The WMF 2000 S is available with the following milk and steam systems.

The information on the milk system, as well as the drinks that can be prepared with it, can be found in our product range of coffee machines.



Hot chocolate and chociatto


Almost any creation involving chocolate / coffee recipe can be made with plenty of fresh milk.

THE FLEXIBLE BEAN TO CUP MACHINE! Mixing the perfect milk drink

WMF 2000 S

In the Active Milk version, the machine automatically prepares milk drinks and foamy milk drinks, whether hot or cold.





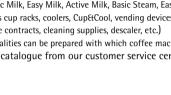
Plug+Clean



MF

. Rear view

Side view



speciality coffees. Foamed-milk drinks can be prepared using different methods. The Basic Milk version using the integrated milk foamer, which can also be combined with a steam wand (as an option). The Active Milk version, whereby the machine automatically prepares milk drinks and frothy milk drinks, whether hot or cold.

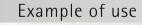


03.1700.xxxx 2 grinders, milk foamer Standard, Basic Milk

03.1700.xxxx 03.1700.xxxx 2 grinders, chocolate hopper, milk foamer, illumination, Plug+Clean, Basic Milk


03.1700.xxxx 2 grinders, chocolate hopper, milk 2 grinders, chocolate hopper, steam wand and milk foamer, illumination, foamer for hot and cold milk and milk Plug+Clean, Basic Milk + Auto Steam foam, illumination, Active Milk

















FEATURES

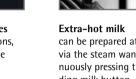
THE FLEXIBLE BEAN TO CUP MACHINE!





Hot chocolate and chociatto Almost any creation involving chocolate / coffee recipe can be made with plenty of fresh milk. Perfect coffee specialities Hot water is produced by the WMF 2000 SFrom Espresso to Chociatto, the WMF 2000 S does everything at the touch of a button for tea, simply at the touch of a button for example or even, at the same and all in perfect quality. time, speciality coffees.



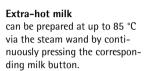


Plug+Clean

All milk-carrying parts are

easily cleaned with the

patented Plug+Clean.






switch-off.


Mixing the perfect milk drink In the Active Milk version, the machine automatically prepares milk drinks and foamy milk drinks, whether sound, but with automatic hot or cold.






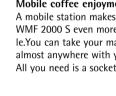
= o o ===

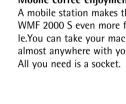


















dk dk







One foam for all purposes Using the milk foam buttons, it is possible to select three different qualities of milk foam.



H

Easily adjustable spout height

height of 180 mm can be filled.

filled, for meetings for example,

Containers with a ultimate

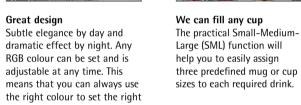
A jug of coffee can also be

by inputting a PIN.

Clever key allocation Key labelling is as simple as product allocation. Just print out and press on a new label.

X

The "hot rinse option"



9



Q

The "Barista symbol" The next brew can be made stronger or weaker as the client desires by means of this symbol on the touch screen display.

Espresso Rualitätsstufe

- Gualitat 4 🕂 CK



Self-explanatory display Press this symbol to preheat all The display guides you through the parts in contact with the the machine, step by step. It coffee. Hot espresso right from also shows all the operating the very first cup and after sequences as well as useful extended waiting periods. information.

Manual insert

counter top.

Service

On machines with 2 product

feinated) via manual insert.

hoppers, it is possible to use a


third type of coffee (e.g., decaf-

mood.

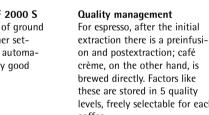
ohnen nachfüllen


H

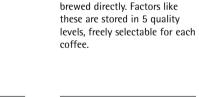
coffee.



The intelligent WMF 2000 S Alter the cup volume of ground coffee and all the other settings will be adjusted automatically. For consistently good









These easy to handle topping versions are primarily designed for simple use. The twin topping version even allows mixed drinks to be prepared with coffee, milk topping powder



Topping, Twinchoc or Twin topping

AND choc.



Well thought-out hopper

The hoppers can be locked

before removal, to make

cleaning and refilling very

much easier.

Auxiliary units and vending units Cup racks, milk cooler or mug dispenser, combined with vending units like a coin checker, coin changer, banknote or card reader, complete the self-service operation facilities.

Environmentally friendly



Large coffee grounds container Slim build The large capacity coffee grounds A WMF 2000 S is only a little container is centrally positioned bit wider than the long side for easy access. But for anybody of an A4 page. So there's room for two even on the who feels that this spacious hopper is still not big enough, smallest counter. they can also choose the optional ground dicharge through the



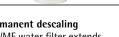
Easy maintenance You can do the basic WMF Service Engineer.





ISO certifications

Permanent descaling



ton 13



1--



8



operating costs.

maintenance yourself. That means fewer visits from the

	A WUTUWIUC SCIVICC TICLWUTK	THE WIVE DUSITIESS UNISION TO	A WIVE WALLE HILLE CALLENUS
Reduced energy consumption,	unique in the industry covering	coffee machines is certified	maintenance intervals, en-
fewer chemicals and nearly	more than 70 countries ensures	in accordance with DIN 9001/	hances taste and prolongs the
complete recycling are just a	that you can always rely on your	quality management and	service life of the machine.
few points of the sustainable	WMF coffee machine.	DIN 14001 / environmental	
WMF concept.		management.	